Palmer & Partners - Ipswich

2 St Nicholas Street, Ipswich Suffolk, IP1 1TJ

T: 01473 211705

E: suffolk@palmerpartners.com



Wallace Road, Ipswich, Suffolk, IP1 5DA

Asking Price: £180,000




- No Onward Chain
- Requires Updating & Modernising
- Semi-Detached House

- Two Double Bedrooms
- Two Separate Reception Rooms
- Non-Overlooked Rear Garden

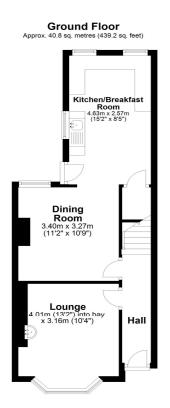
This two double bedroom semi-detached house, situated towards the west side of Ipswich close to the town centre and offering good access out to the A14 commuter trunk road, is being sold with no onward chain. The property requires updating and modernising throughout but offers great potential, has electric storage heaters throughout, and comes with a good size non-overlooked woodland style rear garden. The accommodation on offer comprises entrance hall, lounge, dining room, kitchen / breakfast room, first floor landing, two double bedrooms, shower room, and separate WC.

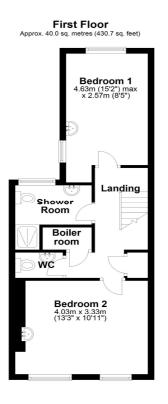


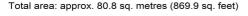
The county town of Ipswich offers a range of local amenities including schools, university, shops, doctors, dental surgeries, hospital, two theatres, parks including the popular Orwell Country Park, recreational facilities, and mainline railway station providing direct links to London Liverpool Street Station. The vibrant waterfront has undergone an extensive rebuilding and gentrification programme and now boasts some fashionable bars and restaurants, together with the University of Suffolk.



Council tax band: B









Disclaimer

Every attempt has been made to ensure accuracy, however these property particulars are approximate and for illustrative purposes only. They have been prepared in good faith and they are not intended to constitute part of an offer of contract. We have not carried out a structural survey and the services, appliances and specific fittings have not been tested. All photographs, measurements, floor plans and distances referred to are given as a guide only and should not be relied upon for the purchase of any fixture or fittings. Lease details, service charges and ground rent (where applicable) are given as a guide only and should be checked prior to agreeing a sale.

