
500 Proposal - Rendered Views



## 600 Materiality

This is a unique site within existing trees of the new building we are looking to use a material that will be long lasting and create an impacting specification. To create depth and projection the windows will be set back into the façade. Reconstituted stone will be used with differing grade of amount of grade withing the mix.

The material is strong and long lasting. Terrazzo style will be used for the base and fluted reconstituted stone will be used for the middle section of both the new build and extension. The top part of the elevation will be made of flush reconstituted stone.











# 700 Drawing





30m 20m



PROJECT: 2 BELVOIR ROAD

CLIENT: CAPITAL 36

DRAWING NAME: EXISTING LOCATION PLAN DRAWING NUMBER: PROJECT ADDRESS: 2 BELVOIR ROAD SE22 0QY PROJECT NUMBER: 0164

SUITABILITY: PLANNING

0164-KAA-XX-XX-DR-A-S1-P2-0001

SCALE: 1:500@ A1

FIRST ISSUE DATE: 31.05.22

General Notes Do not scale from drawings. All dimensions must be checked on site and diss verified with the Architect prior to construction. Unless shown otherwise all di are to be to structural surfaces and are in mm.

Unless shown refer to internal door schedule for door sizes. Door openings to be set out to give full specified architrave either side. To be read in conjunction with all relevant Architects', Services and Structura Engineers' drawings.

For all structural details and information refer to Structural Engineers drawings. For all mechanical and electrical information refer to M&E consultants drawings information unless shown otherwise.

Any discrepancies between drawings to be reported immediately to the architect as once built on site responsibilities are therefore withdrawn. Refer to drawing number fo details and correspondence.



kristofer adelaide a 14a lliffe Yard London SE17 3QA

## studio@ka-a.co.uk +44 (0) 7889397311

(c) - Kristofer Adelaide Architecture. Registered Company based in England and Wales (No.10782421)

APPROVED BY: KAA DRAWN BY:

AHA

 $( \square )$ 



	P1	Planning Application Drawings
	P2	Final Planning Application Drawings

PROJECT: 2 BELVOIR ROAD

CLIENT: CAPITAL 36

DRAWING NAME: EXISTING SITE PLAN PROJECT ADDRESS: 2 BELVOIR ROAD SE22 0QY PROJECT NUMBER: 0164

SUITABILITY: PLANNING

DRAWING NUMBER:

0164-KAA-XX-XX-DR-A-S1-P2-0002

SCALE:	APPROVED BY:
1:100@ A1	KAA
FIRST ISSUE DATE:	

FIRST ISSUE DATE: 31.05.22

DRAWN BY:

AHA

General Notes Do not scale from drawings. All dimensions must be checked on site and discrepar verified with the Architect prior to construction. Unless shown otherwise all dimensi are to be to structural surfaces and are in mm.

Unless shown refer to internal door schedule for door sizes. Door openings to be set out to give full specified architrave either side. To be read in conjunction with all relevant Architects', Services and Struc Engineers' drawings.

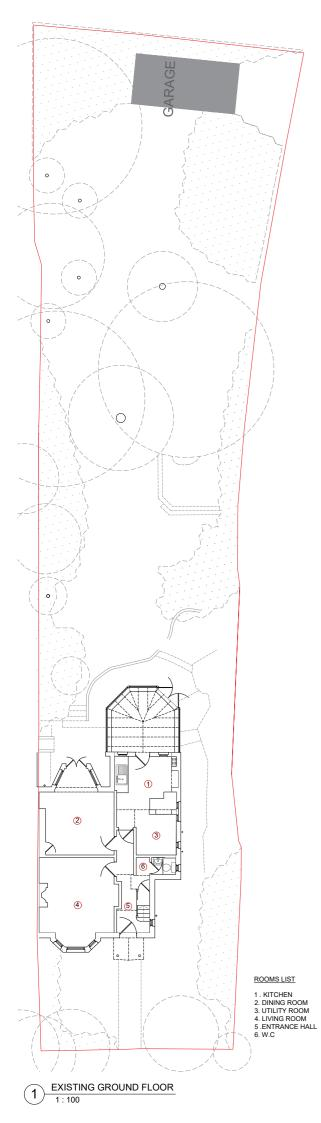
For all structural details and information refer to Structural Engineers drawings For all mechanical and electrical information refer to M&E consultants drawing information unless shown otherwise

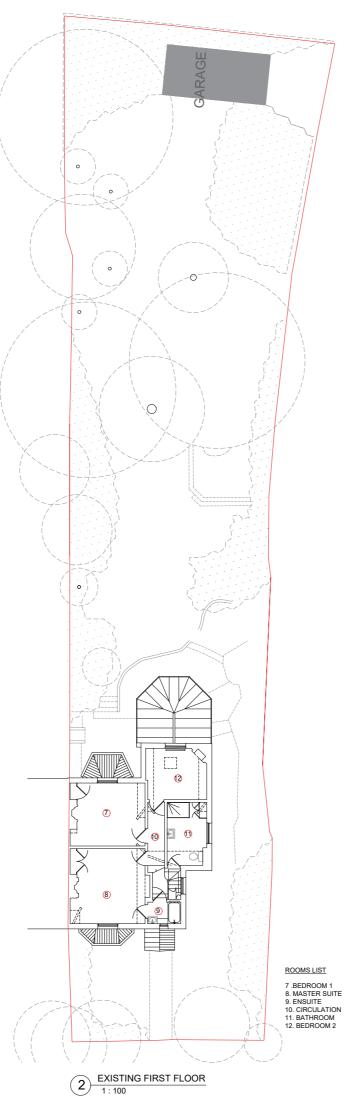
Any discrepancies between drawings to be reported immediately to the architect once built on site responsibilities are therefore withdrawn. Refer to drawing numb details and correspondence.

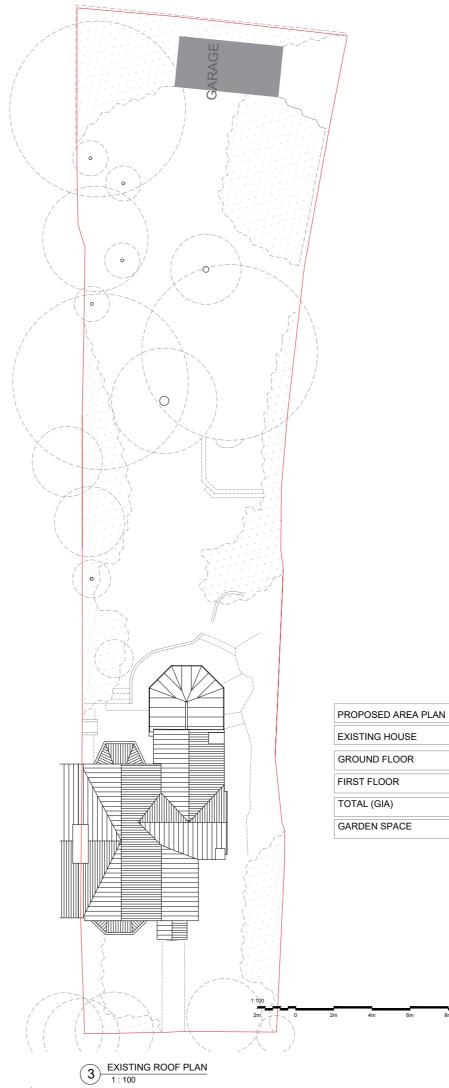


kristofer adelaide a 14a Iliffe Yard London SE17 3QA

### studio@ka-a.co.uk +44 (0) 7889397311







67.8 SQM
53.8 SQM

121.6 SQM

514.0 SQM



PROJECT: 2 BELVOIR ROAD

CLIENT: CAPITAL 36

DRAWING NAME: EXISTING HOUSE PLANS DRAWING NUMBER:

0164-KAA-XX-XX-DR-A-S1-P2-0003

SCALE:	
1:100@ A1	

FIRST ISSUE DATE: 31.05.22

APPROVED BY: KAA DRAWN BY: AHA

PROJECT ADDRESS:

2 BELVOIR ROAD SE22 0QY

PROJECT NUMBER:

SUITABILITY: PLANNING

0164

General Notes Do not scale from drawings. All dimensions must be checked on site and discrepancie verified with the Architect prior to construction. Unless shown otherwise all dimensions are to be to structural surfaces and are in mm.

Unless shown refer to internal door schedule for door sizes. Door openings to be set out to give full specified architrave either side. To be read in conjunction with all relevant Architects', Services and Stru Engineers' drawings.

For all structural details and information refer to Structural Engineers draw For all mechanical and electrical information refer to M&E consultants dra information unless shown otherwise.

Any discrepancies between drawings to be reported immediately to the architect as once built on site responsibilities are therefore withdrawn. Refer to drawing number details and correspondence.



kristofer adelaide a 14a lliffe Yard London SE17 3QA

### studio@ka-a.co.uk +44 (0) 7889397311

(c) - Kristofer Adelaide Architecture. Registered Company based in England and Wales (No.10782421)

REVISION DETAILS

 REV
 REVISION DETAI

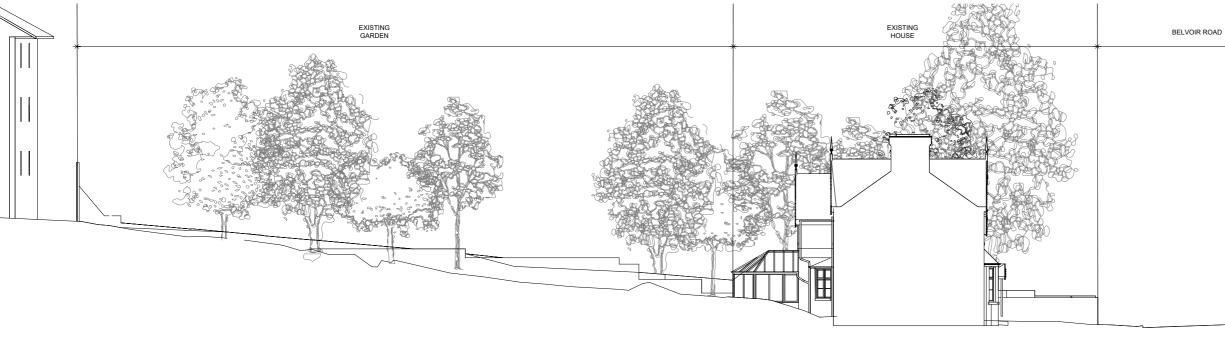
 P1
 Planning Application Drawings

 P2
 Final Planning Application Drawings

DATE DRW CHK 08.06.22 AHA KAA 07.07.22 AHA KAA



### (4) EXISTING EAST ELEVATION (A-A) 1:100 1:100





PROJECT: 2 BELVOIR ROAD

CLIENT: CAPITAL 36

DRAWING NAME: EXISTING ELEVATIONS DRAWING NUMBER:

0164-KAA-XX-XX-DR-A-S1-P2-0004

SCALE: 1:100@ A1

FIRST ISSUE DATE: 31.05.22

APPROVED BY: KAA DRAWN BY: AHA

General Notes Do not scale from drawings. All dimensions must be checked on site and verified with the Architect prior to construction. Unless shown otherwise a are to be to structural surfaces and are in mm.

Unless shown refer to internal door schedule for door sizes. Door openings to be set out to give full specified architrave either side. To be read in conjunction with all relevant Architects', Services and Str Engineers' drawings.

For all structural details and informat For all mechanical and electrical info information unless shown otherwise. tion refer to Structural Engine ormation refer to M&E consul

Any discrepancies between drawings to be reported immediately to the architect as once built on site responsibilities are therefore withdrawn. Refer to drawing number details and correspondence.



14a lliffe Yard London SE17 3QA

studio@ka-a.co.uk +44 (0) 7889397311

(c) - Kristofer Adelaide Architecture. Registered Company based in England and Wales (No.10782421)

PROJECT ADDRESS: 2 BELVOIR ROAD SE22 0QY PROJECT NUMBER: 0164

08.06.22 AHA KAA 07.07.22 AHA KAA

SUITABILITY: PLANNING

**Proposed Drawings** 







40m

PROJECT: 2 BELVOIR ROAD

 REV
 REVISION DETAILS

 P1
 Planning Application Drawings

 P2
 Final Planning Application Drawings

DATE DRW CHK 08.06.22 AHA KAA 07.07.22 AHA KAA

PROJECT ADDRESS: 2 BELVOIR ROAD SE22 0QY PROJECT NUMBER: 0164

CLIENT: CAPITAL 36

DRAWING NAME: PROPOSED LOCATION PLAN

SUITABILITY: PLANNING

DRAWING NUMBER: 0164-KAA-XX-XX-DR-A-S1-P2-0100

SCALE: 1:100@ A1

FIRST ISSUE DATE: 31.05.22

General Notes Do not scale from drawings. All dimensions must be checked on site and discrepancies werified with the Architect prior to construction. Unless shown otherwise all dimensions are to be to structural surfaces and are in mm.

Unless shown refer to internal door schedule for door sizes. Door openings to be set out to give full specified architrave either side. To be read in conjunction with all relevant Architects', Services and Structural Engineers' drawings.

For all structural details and information refer to Structural Engineers drawings. For all mechanical and electrical information refer to M&E consultants drawings and information unless shown otherwise.

Any discrepancies between drawings to be reported immediately to the architect as once built on site responsibilities are therefore withdrawn. Refer to drawing number for details and correspondence.

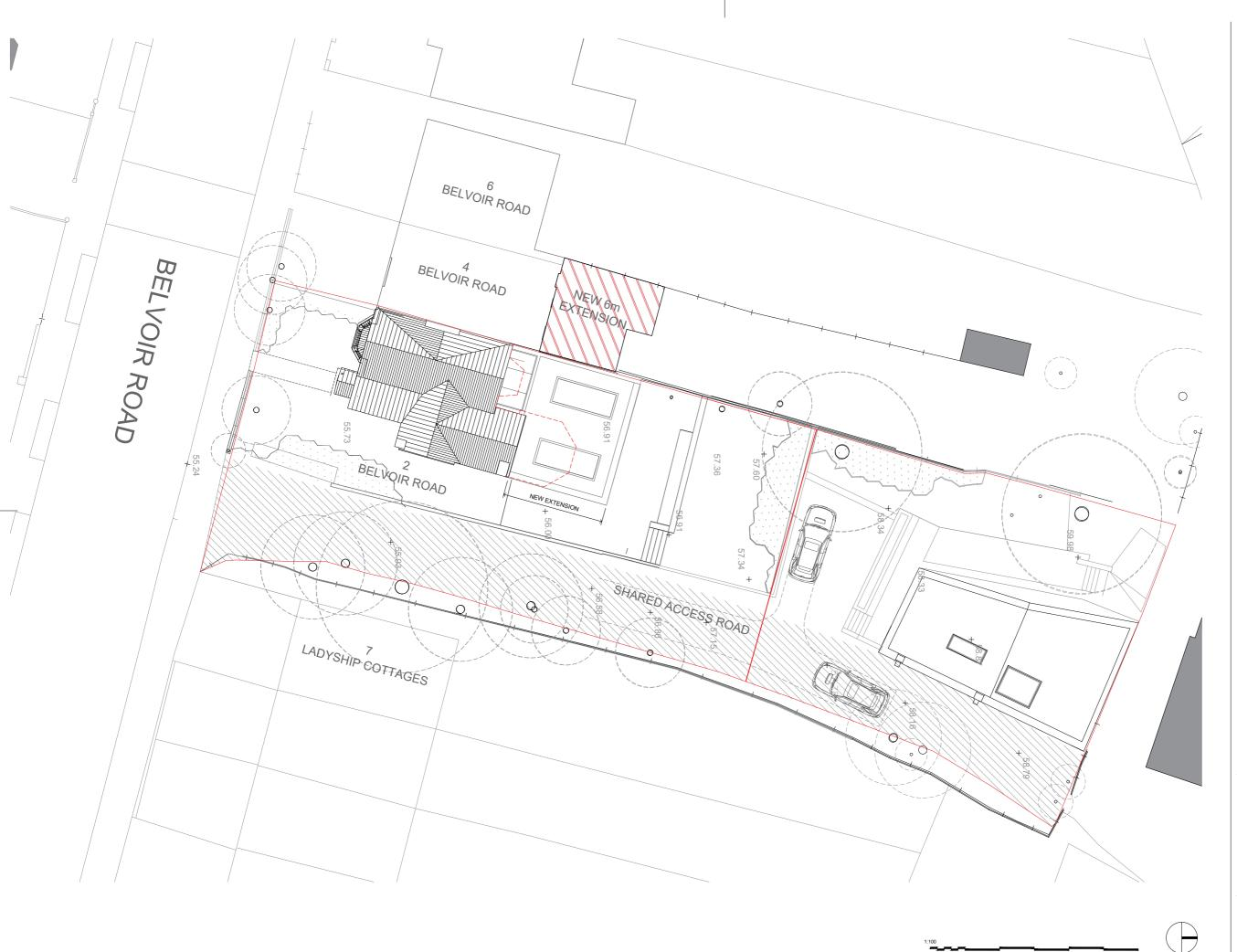


### studio@ka-a.co.uk +44 (0) 7889397311

(c) - Kristofer Adelaide Architecture. Registered Company based in England and Wales (No.10782421)

APPROVED BY: KAA

DRAWN BY: AHA





DATE DRW CHK 08.06.22 AHA KAA 07.07.22 AHA KAA

PROJECT: 2 BELVOIR ROAD

CLIENT: CAPITAL 36

DRAWING NAME: PROPOSED SITE PLAN

PROJECT ADDRESS: 2 BELVOIR ROAD SE22 0QY PROJECT NUMBER: 0164

SUITABILITY: PLANNING

DRAWING NUMBER:

0164-KAA-XX-XX-DR-A-S1-P2-0101

SCALE:	APPROVED BY:
1:100@ A1	KAA
FIRST ISSUE DATE:	DRAWN BY:

31.05.22

AHA

General Notes Do not scale from drawings. All dimensions must be checked on site and discrepanci verified with the Architect prior to construction. Unless shown otherwise all dimension are to be to structural surfaces and are in mm.

Unless shown refer to internal door schedule for door sizes. Door openings to be set out to give full specified architrave either side. To be read in conjunction with all relevant Architects', Services and Structura Engineers' drawings.

For all structural details and information refer to Structural Engineers drawings. For all mechanical and electrical information refer to M&E consultants drawings information unless shown otherwise

Any discrepancies between drawings to be reported immediately to the architect as once built on site responsibilities are therefore withdrawn. Refer to drawing number details and correspondence.



kristofer adelaide a 14a Iliffe Yard London SE17 3QA

### studio@ka-a.co.uk +44 (0) 7889397311



REA PLAN				
OR	73.6 SQM			
	68.8 SQM			
	142.4 SQM			
E	136.0 SQM			
	2.5 SQM			

REA PLAN	
ISE + NEW	EXTENSION
OR	103.8 SQM
	53.8 SQM
	157.6 SQM
ЭE	218.0 SQM



REV	REVISION DETAILS	DATE		
1		08.06.22		
2	Final Planning Application Drawings	07.07.22	AHA	KAA

PROJECT: 2 BELVOIR ROAD

CLIENT: CAPITAL 36

DRAWING NAME: PROPOSED EXTENSION PLANNING AND NEW HOUSE PLANS DRAWING NUMBER:

PROJECT ADDRESS: 2 BELVOIR ROAD SE22 0QY PROJECT NUMBER: 0164

SUITABILITY:

0164-KAA-XX-XX-DR-A-S1-P2-0102

SCALE: 1:100@ A1

FIRST ISSUE DATE: 31.05.22

KAA DRAWN BY: AHA

APPROVED BY:

General Notes Do not scale from drawings. All dimensions must be checked on site and discreps verified with the Architect prior to construction. Unless shown otherwise all dimen are to be to structural surfaces and are in mm.

Unless shown refer to internal door schedule for door sizes. Door openings to be set out to give full specified architrave either side. To be read in conjunction with all relevant Architects', Services and Structural Engineers' drawings.

For all structural details and information refer to Structural Engineers d For all mechanical and electrical information refer to M&E consultants information unless shown otherwise.

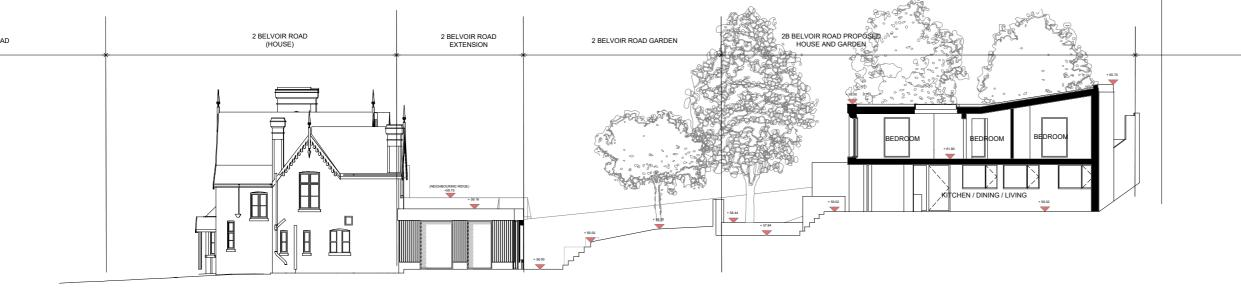
Any discrepancies between drawings to be reported immediately to the arch once built on site responsibilities are therefore withdrawn. Refer to drawing details and correspondence.



### studio@ka-a.co.uk +44 (0) 7889397311



PROPOSED FRONT ELEVATION NEW HOUSE 1 : 100  $(\mathbf{1})$ 



PROPOSED SECTION NEW HOUSE 1:100 (1)

PROJECT: 2 BELVOIR ROAD

 REV
 REVISION DETAILS

 P1
 Planning Application Drawings

 P2
 Final Planning Application Drawings

08.06.22 AHA KAA 07.07.22 AHA KAA

CLIENT: CAPITAL 36

DRAWING NAME: PROPOSED SECTION (NEW HOUSE) DRAWING NUMBER:

PROJECT ADDRESS: 2 BELVOIR ROAD SE22 0QY PROJECT NUMBER: 0164

SUITABILITY: PLANNING

0164-KAA-XX-XX-DR-A-S1-P2-0104

SCALE: 1:100@ A1

FIRST ISSUE DATE: 31.05.22

APPROVED BY: KAA DRAWN BY: AHA

General Notes Do not scale from drawings. All dimensions must be checked on site and discrepancies verified with the Architect prior to construction. Unless shown otherwise all dimensions are to be to structural surfaces and are in mm.

Unless shown refer to internal door schedule for door sizes. Door openings to be set out to give full specified architrave either side. To be read in conjunction with all relevant Architects', Services and Structural Engineers' drawings.

For all structural details and information refer to Structural Engineers drawings. For all mechanical and electrical information refer to M&E consultants drawings information unless shown otherwise.

Any discrepancies between drawings to be reported immediately to the architect as once built on site responsibilities are therefore withdrawn. Refer to drawing number for details and correspondence.



studio@ka-a.co.uk +44 (0) 7889397311



DR	73.6 SQM
	68.8 SQM
	142.4 SQM
E	136.0 SQM
	2.5 SQM

SE + NEW EXTENSION	
OR	103.8 SQM
	53.8 SQM
	157.6 SQM
E	218.0 SQM





### REVISION DETAILS DATE DRW CHK 08.06.22 AHA KAA 07.07.22 AHA KAA REV REVISION DETA P1 Planning Application Drawings P2 Final Planning Application Drawings

PROJECT:	
2 BELVOIR ROAD	

CLIENT:

CAPITAL 36

PROJECT ADDRESS: 2 BELVOIR ROAD SE22 0QY PROJECT NUMBER: 0164

DRAWING NAME: SUITABILITY: PROPOSED EXTENSION PLANNING AND NEW HOUSE PLANS DRAWING NUMBER:

APPROVED BY:

0164-KAA-XX-XX-DR-A-S1-P2-0102

SCALE:	
1:100@ A1	

FIRST ISSUE DATE: 31.05.22

DRAWN BY: AHA

KAA

General Notes Do not scale from drawings. All dimensions must be checked on site and discrepancie verified with the Architect prior to construction. Unless shown otherwise all dimensions are to be to structural surfaces and are in mm.

Unless shown refer to internal door schedule for door sizes. Door openings to be set out to give full specified architrave either side. To be read in conjunction with all relevant Architects', Services and Struc Engineers' drawings.

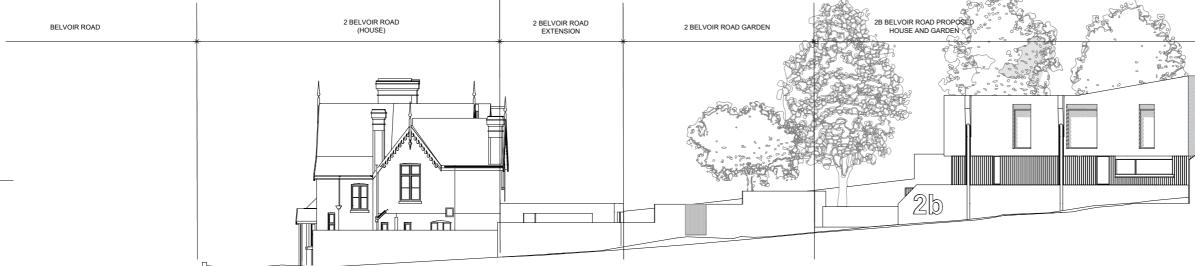
For all structural details and information refer to Structural Engineers drawings. For all mechanical and electrical information refer to M&E consultants drawings information unless shown otherwise.

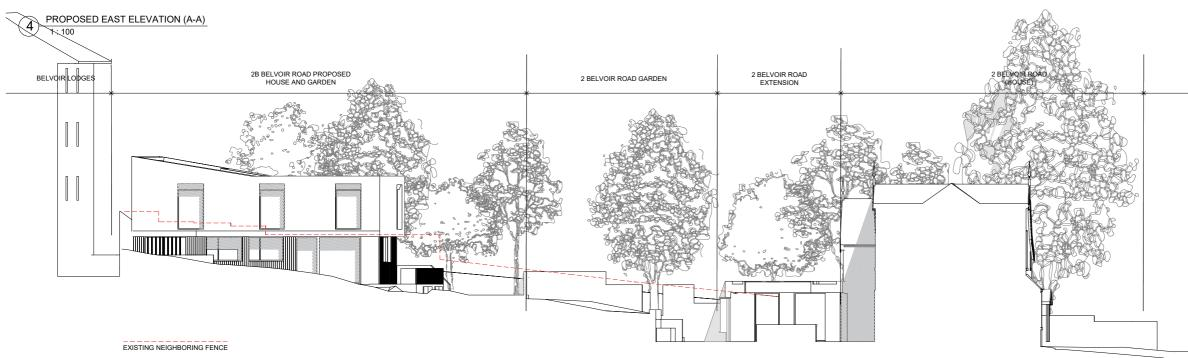
Any discrepancies between drawings to be reported immediately to the architect as once built on site responsibilities are therefore withdrawn. Refer to drawing number details and correspondence.

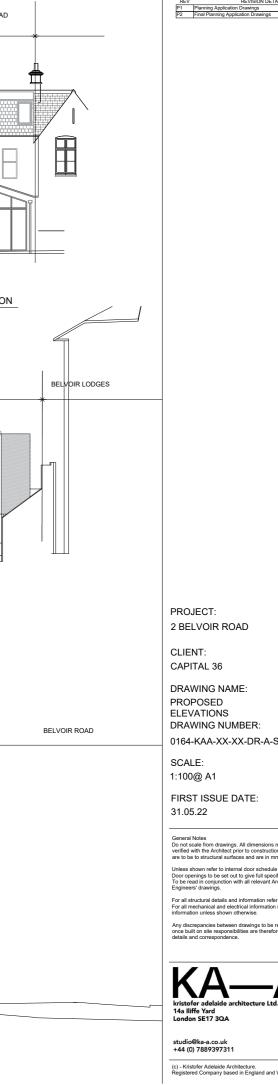


studio@ka-a.co.uk +44 (0) 7889397311









PROJECT:
2 BELVOIR ROAD

CLIENT: CAPITAL 36 PROJECT ADDRESS: 2 BELVOIR ROAD SE22 0QY PROJECT NUMBER: 0164

SUITABILITY:

PLANNING

0164-KAA-XX-XX-DR-A-S1-P2-0103

REVISION DETAILS

SCALE:

1:100@ A1

FIRST ISSUE DATE: 31.05.22

DRAWN BY: AHA

KAA

APPROVED BY:

General Notes Do not scale from drawings. All dimensions must be checked on site and discrep werified with the Architect prior to construction. Unless shown otherwise all dimen are to be to structural surfaces and are in mm.

Unless shown refer to internal door schedule for door sizes. Door openings to be set out to give full specified architrave either side. To be read in conjunction with all relevant Architects', Services and Stru Engineers' drawings.

For all structural details and information refer to Structural Engineers draw For all mechanical and electrical information refer to M&E consultants draw information unless shown otherwise.

Any discrepancies between drawings to be reported immediately to the architect as once built on site responsibilities are therefore withdrawn. Refer to drawing number for details and correspondence.



14a Iliffe Yard London SE17 3QA

studio@ka-a.co.uk +44 (0) 7889397311



Kristofer Adelaide Architecture

Kristofer Adelaide Architecture 14a lliffe Yard Walworth SE17 3QA